

Michael F. Driscoll School

School Staff Spring 2018



Report created by Panorama Education



Summary

Topic Description	Results	Comparison	
District Climate	45% ▲10 since last survey		K - 8 Brookline Public Schools
Educating All Students	77% 4 since last survey		K - 8 Brookline Public Schools
Feedback	15% ▼14 since last survey		K - 8 Brookline Public Schools
Professional Learning	34% 1 since last survey		K - 8 Brookline Public Schools
School Climate	69% 13 since last survey		K - 8 Brookline Public Schools
School Leadership	62% •11 since last survey	1070	K - 8 Brookline Public Schools
Staff-Family Relationships	76% ▲6 since last survey		K - 8 Brookline Public Schools
Staff-Leadership Relationships	85% △25 since last survey		K - 8 Brookline Public Schools



Teaching Efficacy

59%

61% K - 8

0

64% Brookline Public Schools

since last survey

67 responses



District Climate

Your average Change
45%

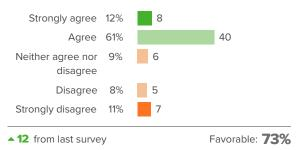
67 responses since last survey

K - 8 Grouping average: 44% K - 8

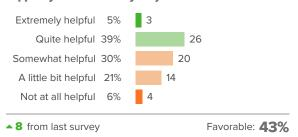
District average: 48% Brookline Public Schools

How did people respond?

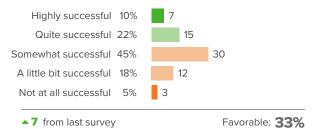
$\ensuremath{\mathbb{Q}}.1\!\!$ At work I have the opportunity to do what I do best every day.



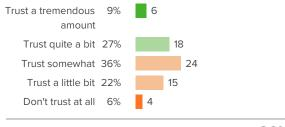
Q.2: How helpful are district leaders in providing the support you need to do your job well?



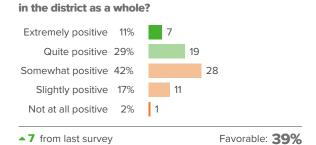
Q.3: How successful are district leaders in communicating important information to staff?



Q.4: To what extent do you trust the district leaders to do what they say they will do?



Q.5: Overall, how positive is the working environment



▲ 15 from last survey Favorable: 36%



Educating All Students

Your average Change
77%

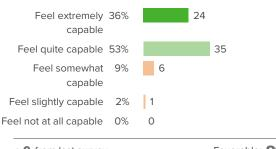
67 responses since last survey

K - 8 Grouping average: **69%** K - 8

District average: **71%** Brookline Public Schools

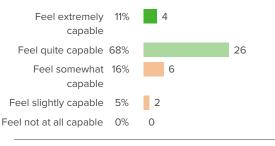
How did people respond?

Q.1: To what extent do you feel capable of interacting with students at this school who are from a different racial and/or cultural background from your own?



▲ 0 from last survey Favorable: **89%**

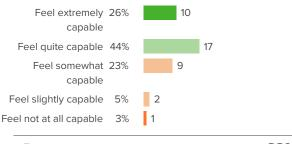
Q.2: When an issue of diversity arises in your class, to what extent do you feel capable of addressing the situation?



▲ 10 from last survey

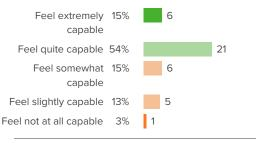
Favorable: 79%

Q.3: To what extent do you feel capable of incorporating material about people from different racial or cultural backgrounds into your curriculum?



▲5 from last survey Favorable: **69%**

Q.4: To what extent do you feel capable of having conversations about race with your students?



▲ 0 from last survey

Favorable: 69%



Feedback

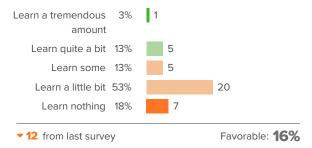
Your average Change **15%** since last survey 67 responses

K - 8 Grouping average:

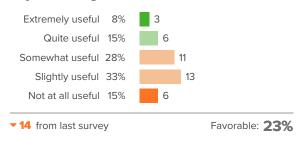
District average: **26%** Brookline Public Schools

How did people respond?

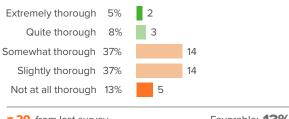
Q.1: How much do you learn from the teacher evaluation processes at your school?



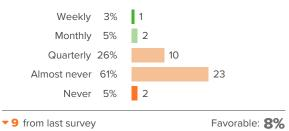
Q.2: How useful do you find the feedback you receive on your teaching?



Q.3: At your school, how thorough is the feedback you receive in covering all aspects of your role as a teacher?



Q.4: How often do you receive (formal or informal) feedback on your teaching?



▼ 20 from last survey

Favorable: 13%



Professional Learning

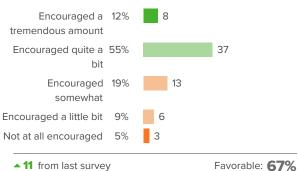
Your average Change since last survey 67 responses

K - 8 Grouping average: **35%** K-8

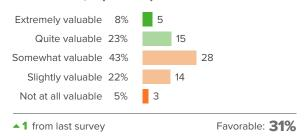
> District average: 36% Brookline Public Schools

How did people respond?

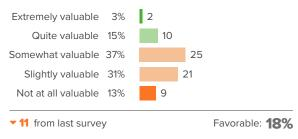
Q.1: At this school, to what extent are your ideas and suggestions for improvement encouraged?



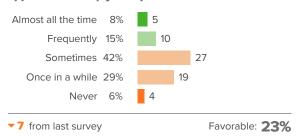
Q.2: How valuable are the professional development opportunities that are organized by this school (or, for BHS teachers, department)?



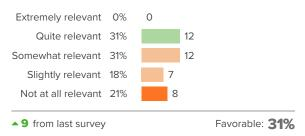
Q.3: How valuable are the professional development opportunities that are organized by district staff?



Q.4: How often do your professional development opportunities help you explore new ideas?



Q.5: How relevant have your professional development opportunities been to the content that you teach?





School Climate

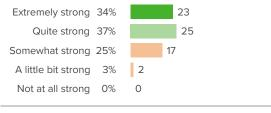
Your average Change 69% since last survey 67 responses

K - 8 Grouping average: **60%** K-8

> District average: **64%** Brookline Public Schools

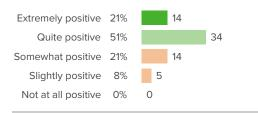
How did people respond?

Q.1: To what extent does this school have a strong sense of community?



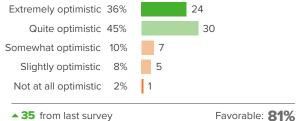
▲ 18 from last survey Favorable: 72%

Q.2: Overall, how positive is the working environment at this school?



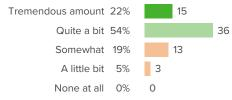
▲ 23 from last survey Favorable: 72%

Q.3: How optimistic are you that this school will continue to improve?



▲ 35 from last survey

Q.4: To what extent is there a culture of collaboration among educators in their school?



Favorable: 76%

Q.5: How respectful are the relationships between staff and students at this school?



Favorable: 61%

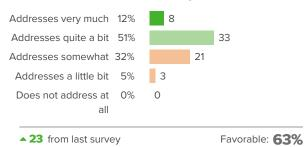
Q.6: How well does this school address matters related to students' socioeconomic status?



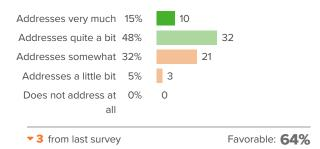
▲ 12 from last survey



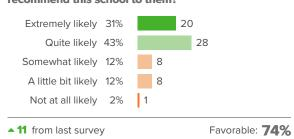
Q.7: How well does this school address matters related to students' race/ethnicity?



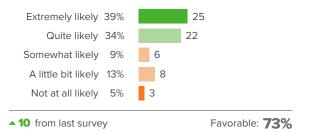
Q.8: How well does this school address matters related to students' disabilities?



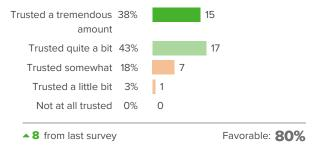
Q.9: If a friend or colleague were looking for a school to send their children, how likely would you be to recommend this school to them?



Q.10: If a friend or colleague were looking for a teaching job, how likely would you be to recommend this school to them?



Q.11: To what extent are teachers at this school trusted to teach in the way they think is best?





School Leadership

Your average Change since last survey

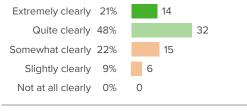
K - 8 Grouping average:

District average: **49%** Brookline Public Schools

How did people respond?

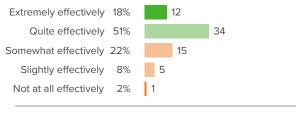
67 responses

Q.1: How clearly do school leaders communicate and reinforce their goals for this school?



▲ 4 from last survey Favorable: 69%

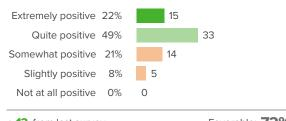
Q.2: How effectively do school leaders communicate important information to staff?



▲ 18 from last survey

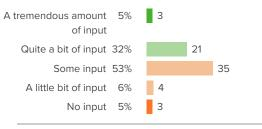
Favorable: 69%

Q.3: How positive is the culture of this school?



Favorable: 72% ▲ 12 from last survey

Q.4: When the school (or, for BHS teachers, department) makes important decisions, how much input do staff members have?



▲8 from last survey

Favorable: 36%



Staff-Family Relationships

Your average Change

76%

△ 6

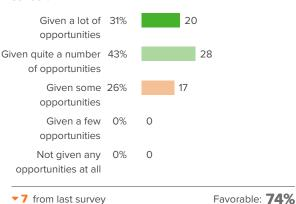
since last survey

K - 8 Grouping average: **68%** K - 8

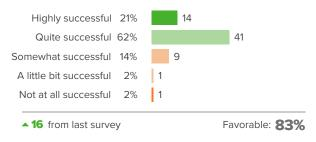
District average: **69%** Brookline Public Schools

How did people respond?

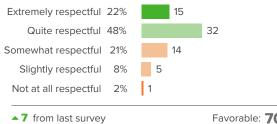
Q.1: To what extent are parents/guardians given opportunities to be meaningfully involved at this school?



Q.2: How successful is this school in communicating with students' families?



Q.3: At this school, how respectful are the parents towards you?



from last survey Favorable: **70%**



Staff-Leadership Relationships

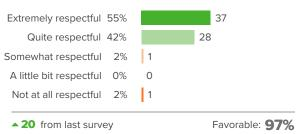
Your average	Change	
85%	^ 25	
67 responses	since last survey	

K - 8 Grouping average:

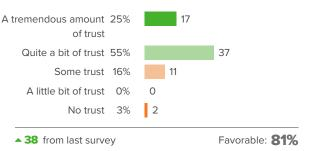
District average: **62%** Brookline Public Schools

How did people respond?

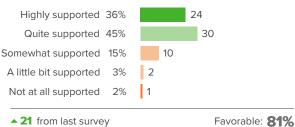
Q.1: How respectful are this school's leaders towards you?



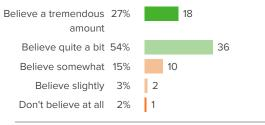
Q.2: How much trust exists between school leaders and staff?



Q.3: To what extent do you feel supported by this school's leaders?



Q.4: To what extent do you believe this school's leaders will do what they say they will do?



▲ 23 from last survey

Favorable: 81%



Teaching Efficacy

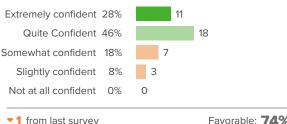
Your average Change 59% since last survey 67 responses

K - 8 Grouping average:

District average: 64% Brookline Public Schools

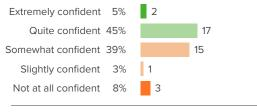
How did people respond?

Q.1: How confident are you that you can meet the learning needs of students with disabilities?



Favorable: 74%

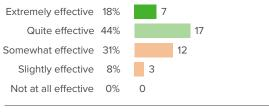
Q.2: How confident are you that you can move through material at a pace that works well for each of your students?



▼3 from last survey

Favorable: 50%

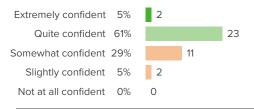
Q.3: How effective do you think you are at managing particularly disruptive classes?



▲ 12 from last survey

Favorable: 62%

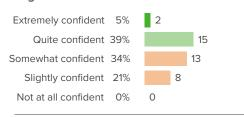
Q.4: How confident are you that you can engage students who typically are not motivated?



▲ 5 from last survey

Favorable: 66%

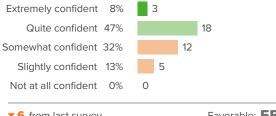
Q.5: How confident are you that you can meet the learning needs of students whose first language is not **English?**



▼ 11 from last survey

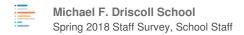
Favorable: 45%

Q.6: How confident are you that you can meet the learning needs of your most advanced students?



▼6 from last survey

Favorable: 55%





Other questions

How did people respond?		



